

## Three Bridges

Generated **11-11-2024** 



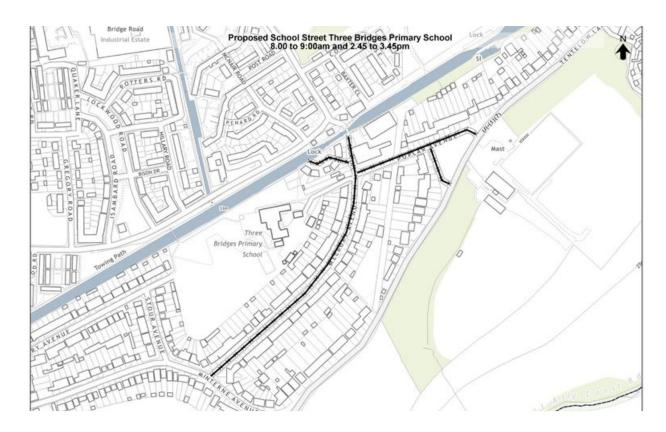
If you wish to complete the survey using a different format, eg. paper copy or large print, or need help to take part then please contact us at SchoolStreets@ealing.gov.uk

# Request a different format by contacting us at

SchoolStreets@ealing.gov.uk

#### Fact media

We want your views on the proposed School Street for Three Bridges Primary School. Please take a look at the map that shows the area it will cover. Your responses are completely confidential.



**161** viewed

#### Multiple image choice

## Are you responding as a:

	Parent/Carer (Three Bridges)	49 <b>33%</b>
	Resident outside School Street	49 <b>33%</b>
	Resident within School Street	40 <b>27%</b>
Other	Other	4 <b>3%</b>
	Business within School Street	1 <b>1%</b>
	Business outside School Street	1 <b>1%</b>
1	School Staff (Three Bridges)	2 <b>1%</b>
	Local Councillor	2 <b>1%</b>

✓ 148 answered - Could have chosen 1 choice ▷ 0 skipped ● 158 viewed

#### T Quick answer

## If you have selected 'other' please specify:



1 possible answer

✓ 3 answered DD 0 skipped ◆ 4 viewed

#### **✓** Multiple image choice

# These are the aims of a School Street, which 3 are most important to you?

	Safer to walk and cycle	67 <b>56%</b>
	Pleasant and calm atmosphere	62 <b>52%</b>
and the	Improve air quality	53 <b>45%</b>
	Reduce car use on school run	53 <b>45%</b>
	Reduce noise from traffic	36 <b>30%</b>
	More families walk and cycle	29 <b>24%</b>

#### = Fact text

We expect to achieve all of those aims by introducing a School Street for this school.

Our experience shows that a School Street has many benefits for the school and local community, including improving road safety for families on the school journey, helping people use active modes of travel and making the environment around the school much better for everyone.

#### = Fact text

The following questions ask you to rate different aspects of the current situation regarding traffic in the local area. This will help us understand more about what is happening now for different groups of people, and improvements that could be made to support a safer school journey for the children.



## How safe do you feel the roads are near the school?



#### Average rating is **3.21**

✓ 138 answered DD 3 skipped ● 141 viewed



### How congested are streets around the school?

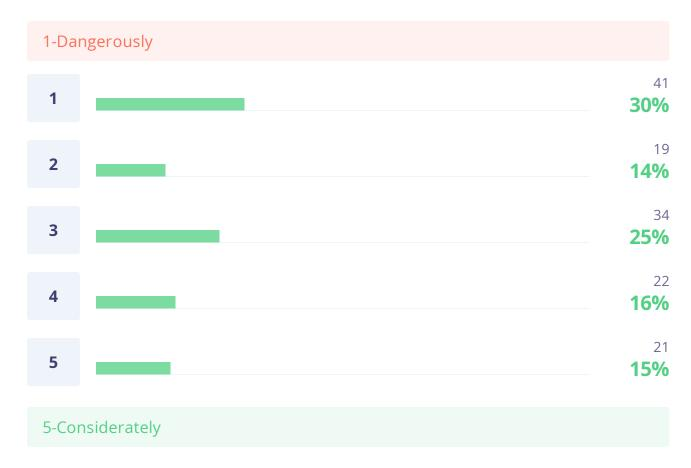


Average rating is **2.62** 

✓ 133 answered DD 7 skipped ④ 141 viewed



### How do drivers park near the school at drop off/pick up time?



#### Average rating is **2.73**

✓ 137 answered DD 3 skipped ● 140 viewed



# How many drivers leave their engines running when dropping/picking up children?



Average rating is **3.36** 

✓ 135 answered DD 3 skipped ● 139 viewed



### How noisy are the roads near school at drop off and pick up time?



#### Average rating is **3.10**

✓ 134 answered DD 3 skipped ④ 138 viewed



## How fast do you feel the traffic travels on the roads near school?



#### Average rating is **3.24**

✓ 135 answered DD 2 skipped ● 137 viewed



# How many children do you see walking, cycling or scooting to school?

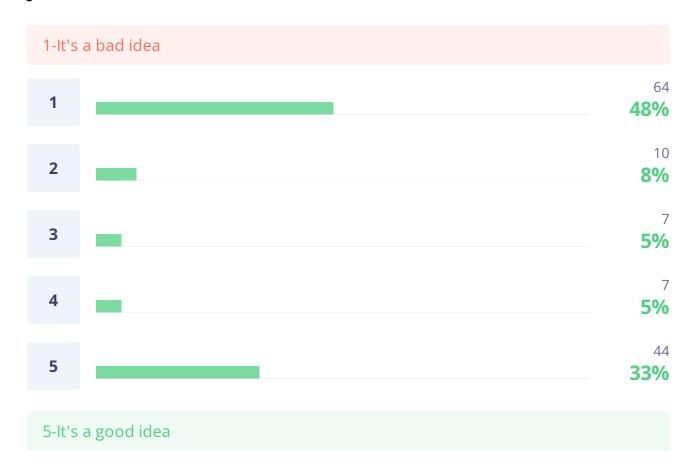


Average rating is **3.07** 

✓ 134 answered DD 3 skipped ● 137 viewed



# Finally, how do you feel about the proposal for a School Street in your area?



Average rating is **2.67** 

✓ 132 answered DD 2 skipped ● 135 viewed

T Feedback

Please give us your views on the proposed School Street, or say 'none'.

✓ 118 answered № 11 skipped ④ 133 viewed

#### = Fact text

Thank you for taking the time to complete our School Street survey. Your feedback is greatly appreciated and will be used as part of the consultation process.

We look forward to receiving your views.

Ealing Council School Street Team.





Generated by Give My View powered by LandTech, for more information please contact **info@givemyview.com** or your account team