Gurnell - Leisure for All

Public Consultation results

June 2022





Overview of the consultation

- 'Gurnell Leisure for All' consultation was carried out between 24 March and 20 May 2022
- A short online survey was launched using the GiveMyView platform, consisting of a series of structured and open-ended questions inviting feedback on previous usage of the centre as well as future aspirations
- A total of 1,913 responses were received, representing a strong community response to the consultation
- ➤ 53% of respondents were from Ealing town, 23% from Hanwell, 12% from Greenford and less than 5% from each of the other towns. This is consistent with Gurnell's location and where its users are likely to live



Overview

Key findings

Key findings

- Gurnell Leisure Centre used to play a key role in people's active and healthy lifestyle, including opportunities for socialising with friends and family
- Many say they are disappointed with Gurnell's closure, and ask to re-open/re-develop the centre as soon as possible
- Most of the respondents attended Gurnell for swimming, but also gym and fitness classes. This is also reflected in water and fitness activities being the most desired facilities for the future centre
- > There are requests to keep the green space and expand outdoor activities
- There are suggestions to expand leisure facilities further to increase options (shops & restaurants, BMX track & skate park, children's playgrounds, multiple sports facilities)
- Although just over a quarter used to walk or cycle to Gurnell, more than two in five want to do so in the future
- A third want mixed-use development to pay for the new site, and less than one in five would accept an increase in Council Tax

30% 20% 19% 19% 9% 2% Once a week 2-3 times a week Less than once a Monthly Never Daily

How frequently did you visit Gurnell Leisure Centre when it was open?

30% visited Gurnell Leisure Centre once a week and 20% visited 2-3 times a week – which means that half (50%) of survey respondents were regular users of the leisure centre

50%

regular

visitors

68% with friends and family

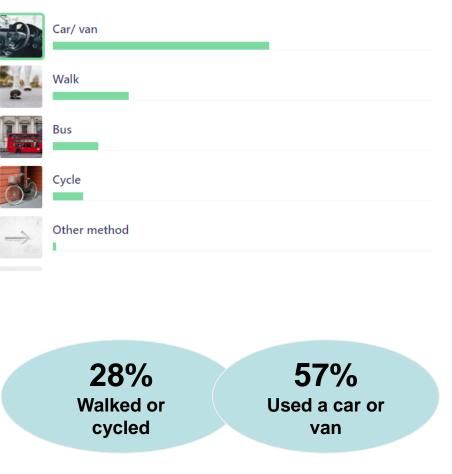
Nearly seven in ten visited Gurnell with friends or family, indicating that it made a significant part of social life and community building



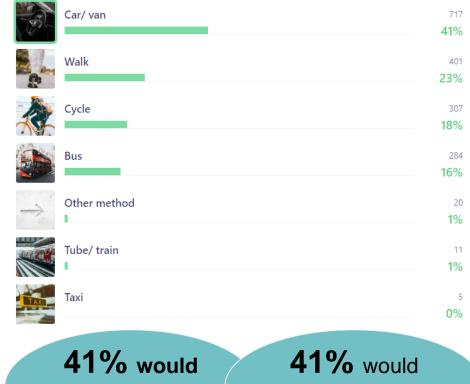
Visits to Gurnell

Travel to Gurnell

How did you usually travel to Gurnell? (Pick the one most common mode)



57% of the 1,913 respondents travelled to Gurnell Leisure Centre by car, only three in ten (28%) walked or cycled How would you prefer to travel to the new Gurnell facility in future?



prefer to walk or cycle in future

909

315

197

132

8%

23 **1%**

12%

20%

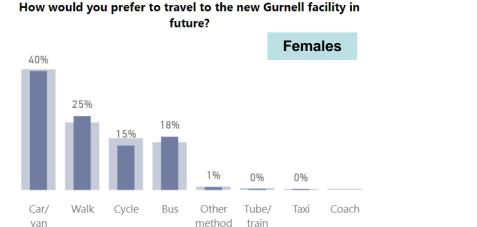
57%

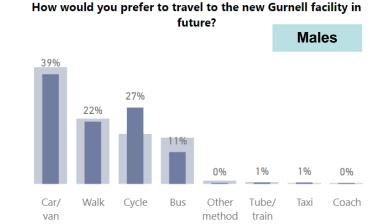
41% would **prefer** to use car or van in future

In future, more than two in five (41%) would prefer to walk or cycle to Gurnell, the same proportion as those who'd use a car or van



Gender

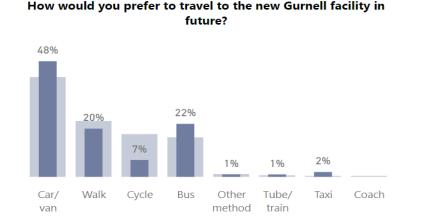




Differences by Gender & disability

- 66% females responded to the survey and only 30% males. Based on the results, females were also more regular Gurnell's users than males (54% vs 49%).
- The same proportion of males and females used to travel by car or van (57%). However, males were more likely to cycle (13% males vs 7% females) and prefer to cycle more in future (27% vs 15%).

Disability

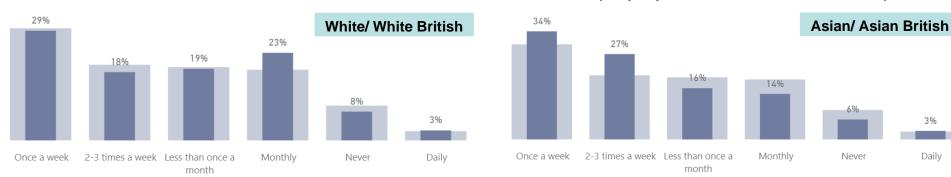


8% of respondents stated they had a disability (101) and these were people of different age groups. They were more frequent car users (64%) and are less interested in walking and cycling, but would like more accessibility by bus (22% as opposed to 16% average) to use the car less.



Ethnicity

How frequently did you visit Gurnell Leisure Centre when it was open?



How frequently did you visit Gurnell Leisure Centre when it was open?

67% (798) of respondents were White or White British, 9% (112) were Asian or Asian British and a smaller proportion of responses were received from other ethnic groups.

- Although a minority, Asian groups were more frequent Gurnell users, with 61% attending once or 2-3 times a week, whilst the relevant proportion for White and White British group is 47%.
- Furthermore, most Asians attend Gurnell with friends or family (76%), making it more significant for their community cohesion (the figure is 64% for White and White British).

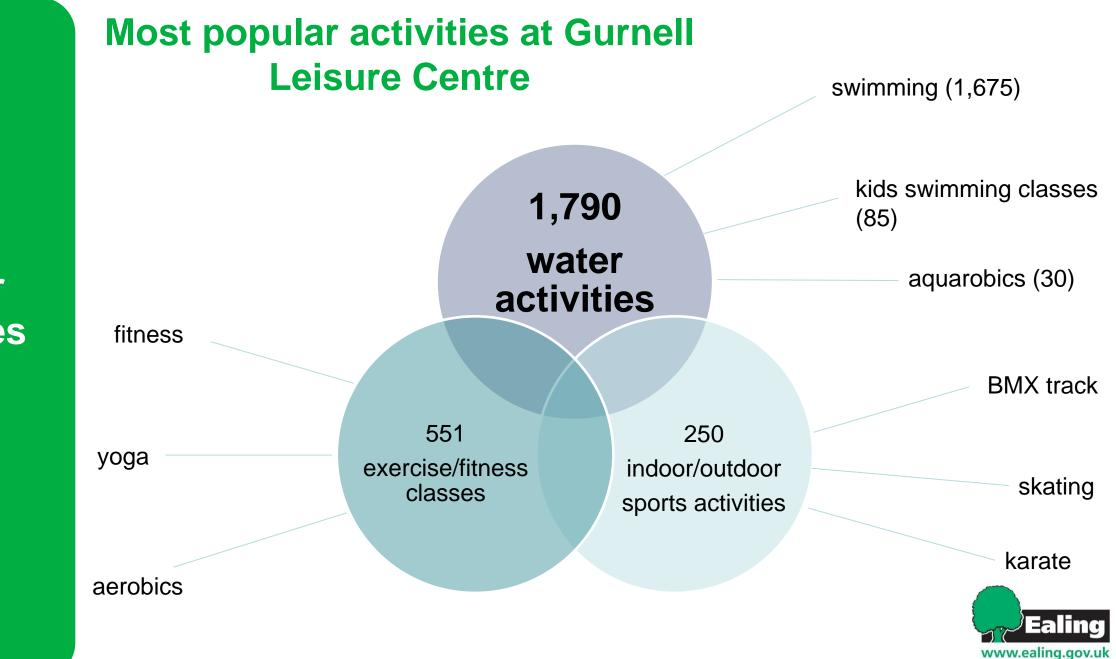
Age

- Over half of respondents were aged 35-55 (54%), and the next largest group were aged 55+ (33%). 9% \geq of responses were received from those aged 25 to 34, and only 1% from under 25s (15 responses). It seems that the closure of Gurnell is disproportionally affecting older population.
- One in 3 residents over 65 would like Gurnell to be more accessible by bus. \geq



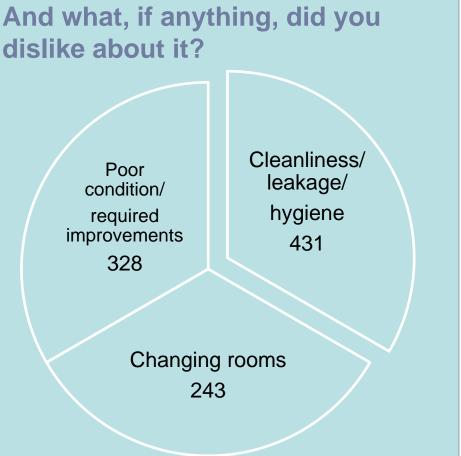
Daily

Differences by Ethnicity & Age



Popular activities





*Most responses were related to maintenance; there were a few complaints about staff, prices and parking fees (111 in total)



Likes/ Dislikes

What are the top 3 facilities you feel are definitely needed at Gurnell?

Water facilities (1,947):

- ✓ Swimming pool
- ✓ Changing facilities
- ✓ Equipment

Outdoor space

(480):

Most

desired

facilities

- ✓ Walking and relaxation area
- ✓ Café/shop
- Children's activities/ play area/playground
- ✓ Parking

Fitness

- (1,163):
- ✓ Gym
- Exercise/dance/yoga/ pilates (including classes and sessions)

Outdoor sports/activities

(224):

- Outdoor sports (basketball, football, golf, etc)
- ✓ BMX track/skate park
- ✓ Running track

Indoor sports/activities (618):

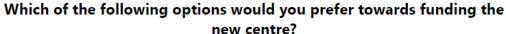
- ✓ Space for classes or sports (studio rooms, courts, etc)
- ✓ Steam/sauna/spa/jacuzzi
- Indoor sports facilities (tennis/badminton/squash/ bowling/netball)
- ✓ Karate/judo/boxing/tai chi

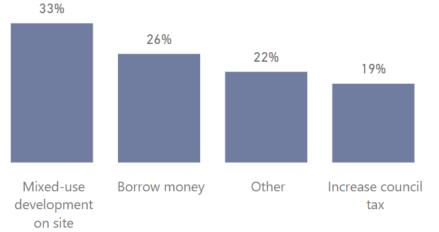




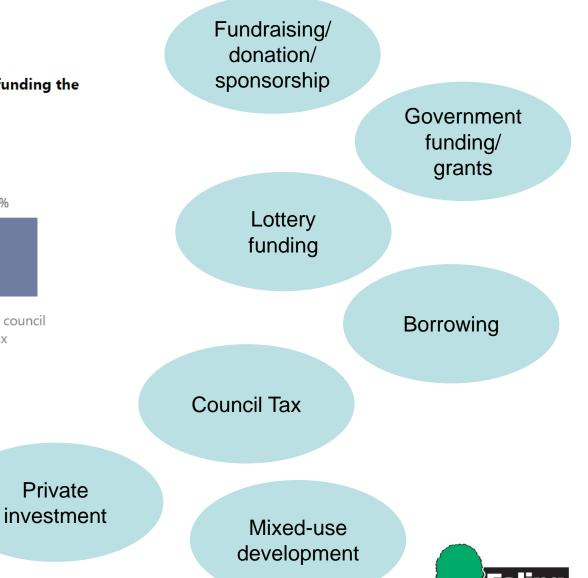
Funding options

Funding options





*There is a split of opinion on how the new centre should be funded. Out of the options presented in a multiple choice question, most people opted for a mixed-use development on site.



www.ealing.gov.uk

Name/describe a place you have visited that could inspire the **Gurnell project**

Inspiring places


London Aquatics Centre **Kew Gardens Coral Reef** Hillingdon Guilford **Bracknell Sports** & Leisure **Spectrum** David Complex Everyone Lloyds **Northala Hills** Active Acton Northolt Richmond Centre Elizabeth Leisure Leisure **Olympic Park** Centre Centre Virgin **Gunnersbury** Gym **Brentford** Leisure Centre **Park Sports Hub** Windsor Leisure Centre

www.ealing.gov.uk

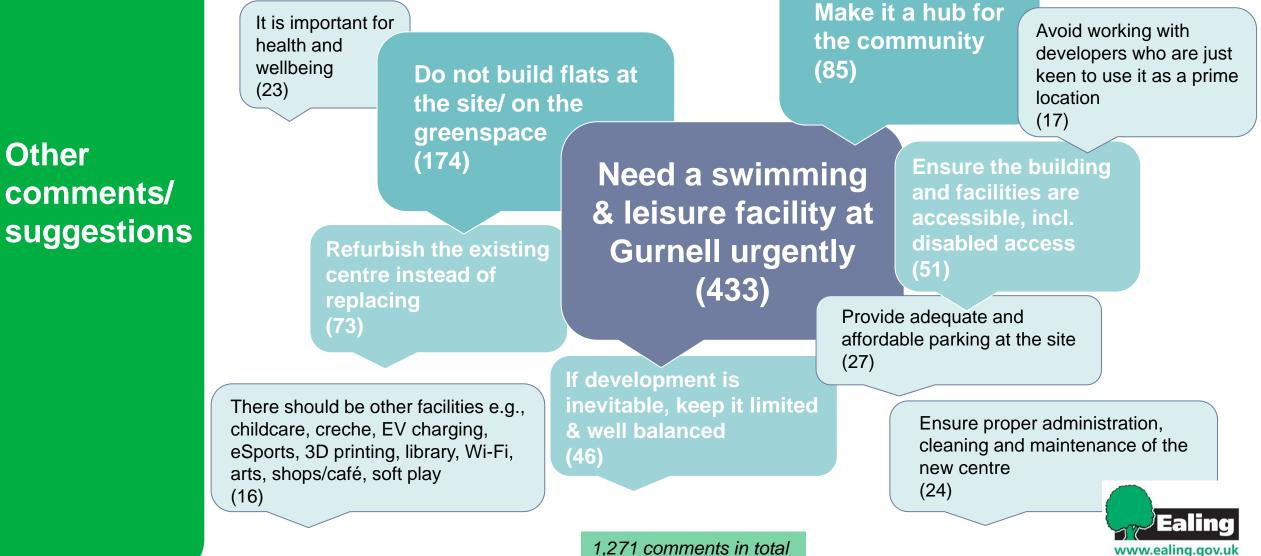
	What are your main sports or leisure activities?								
People's main sports & activities	Water activities 1,522			Fitness 1,044					
	Swimming (adults/kids) 1,477			Gym 529	Exercise/dance/yoga/pilates/other classes 515		classes		
	Kayak/cand 9	pe/rowing							
	Outdoor sports/ activities 930			Inc	Indoor sports/activities 495				
	Walking/sitting to relax or read 402	BMX track/skate par 289	K Running 239	Tenni	s/badminton/squash/bo 241	owling/netball	ıg/netball		
	Football/basketball/golf/climbing 159	g Kids play area/p 16	ayground	Karat	e/judo/boxing/tai chi 58	Sauna 36			



Should there be any other community facilities/ activities located at Gurnell?



Is there anything else you'd like to add with regards to the Gurnell project?



Other

Further questions on the survey to: Rajiv Ahlawat <u>ahlawatr@ealing.gov.uk</u> or Maria Gull <u>gullma@ealing.gov.uk</u>

THANK YOU