
Greenford

Compared to views for the borough as a whole, people in Greenford are more concerned about walking and cycling routes, parks and open spaces and good jobs and employment opportunities.







Tacking the climate crisis

Walking and cycling routes are safe and attractive

- AGREE 26%
- NEITHER/NOR 31%
- DISAGREE 43%



Public transport here allows me to get where I need to go

- AGREE 53%
- NEITHER/NOR 26%
- DISAGREE 21%



The air I breathe is clean

- AGREE 22%
- NEITHER/NOR 34%
- DISAGREE 43%



Parks and open spaces are pleasant clean and safe

- **AGREE** 32%
- NEITHER/NOR 28%
- DISAGREE 40%





Good jobs and homes

Good local jobs and employment opportunities

AGREE 14%

NEITHER/NOR 49%

DISAGREE 37%

Good local shops and leisure facilities

AGREE 27%

NEITHER/NOR 31%

DISAGREE 42%

I'm happy with the way my area is changing

AGREE 14%

NEITHER/NOR 30%

DISAGREE 56%

A good range of affordable homes to rent or buy

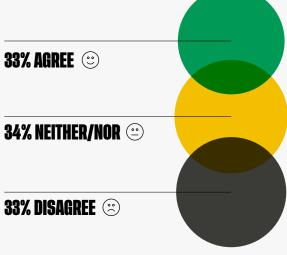
AGREE 11%

NEITHER/NOR 31%

DISAGREE 58%

GOOD LOCAL FACILITIES -SCHOOLS, SURGERIES, LIBRARIES







Fighting inequalities

People from different backgrounds get on well together



• NEITHER/NOR 38%

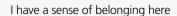
• DISAGREE 17%



• AGREE 36%

• NEITHER/NOR 45%

• DISAGREE 19%



• AGREE 36%

• NEITHER/NOR 40%

• DISAGREE 24%

I feel safe here

• AGREE 26%

NEITHER/NOR 31%

• DISAGREE 42%



